

### D131018-

base number

Finish Options

1.To build a product code in our configurator select the specify button on the base model # product page

2. To build a manual product code on this datasheet choose from the options listed below in blue font and add the suffix to the base model #

### GENERAL

Series: HUE
Brand: Knikerboker
Division: Design
Mounting Type: Suspension
Mounting Location: Ceiling
Subcategory: Pendant

### PHYSICAL

PHYSICAL
Shape: Abstract
Diameter (mm): 120
Diameter (in): 4 <sup>3</sup> / <sub>4</sub>
Height (mm): 1100
Height (in): 43 <sup>5</sup> / <sub>16</sub>
Max. Overall Height (mm): 2750
Max. Overall Height (in): 108 ½
Light Distribution: Direct / Indirect
Fixture Finish: BRL /BFM / BRW / CLF / CLM / CLW / GLF / GLM / GLW / MBK / SLF / SLM / SLW / WHI

Fixture Material: Metal

Cable Details: 1 Silicone Cable 2000mm / 78 3/4"

### **ELECTRICAL**

Number of Lamps: 4
Lamp Type: LED Retrofit
Lamp Shape: MR16
Bulb Included: Bulb Not Included
Max. Wattage Per Lamp (W): 6.5
Lamp Base: GU10
Input Voltage (V): 120

## LED

### OPTICAL

# RATINGS AND CERTIFICATIONS

Certified By: Certified for North American Standards

IP rating: IP20

PROJECT	
TYPE	
SPECIFIER	
QUANTITY	
DATE	



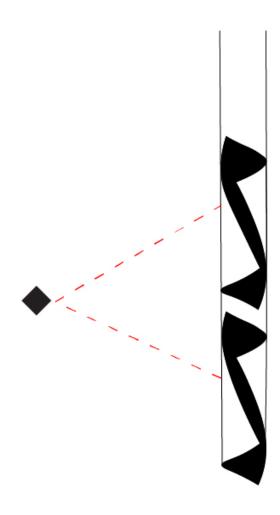






D131018-









### D131024-

base number

Options

1.To build a product code in our configurator select the specify button on the base model # product page

2. To build a manual product code on this datasheet choose from the options listed below in blue font and add the suffix to the base model #

#### GENERAL

Series: HUE	
Brand: Knikerboker	
Division: Design	
Mounting Type: Suspension	
Mounting Location: Ceiling	
Subcategory: Pendant	

PHYSICAL
Shape: Abstract
Diameter (mm): 120
Diameter (in): 4 ¾
Height (mm): 1620
Height (in): 63 <sup>3</sup> / <sub>4</sub>
Max. Overall Height (mm): 2750
Max. Overall Height (in): 108 ½
Light Distribution: Direct / Indirect
Fixture Finish: BRL /BFM / BRW / CLF / CLM / CLW / GLF / GLM / GLW / MBK / SLF / SLM / SLW / WHI

Fixture Material: Metal

Cable Details: 1 Silicone Cable 2000mm / 78 3/4"

#### **ELECTRICAL**

Number of Lamps: 6		
Lamp Type: LED Reti	rofit	
Lamp Shape: MR16		
Bulb Included: Bulb	Not Included	
Max. Wattage Per La	mp (W): 6.5	
Lamp Base: GU10		
Input Voltage (V): 12	0	


## LED

### OPTICAL

# RATINGS AND CERTIFICATIONS

Certified By: Certified for North American Standards

IP rating: IP20







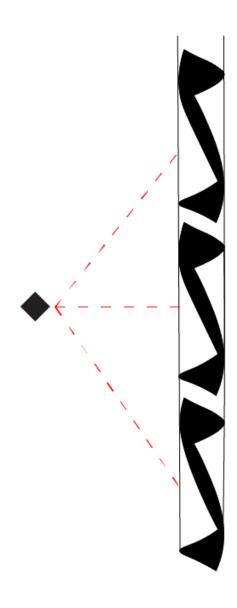
 $4^{3/4}$ "





D131024-









# HUE

COLOR FINISH CHART

PROJECT
TYPE
SPECIFIER
QUANTITY
DATE


#### **Fixture Finish**






























**Digital:** Not all screens are calibrated the same, and therefore, colors will appear differently between screens.

Physical: When texture is involved, there will be variations in color, character and tone within a product series and between product families.



# HUE

# **LEGEND**

=-	oor-mounted	T			
<b>✓</b> wa		¥	pivotable	⊛	special LED (upon request) RGB, RGBW, tunable, gold+, meat+, art+, fashion+
	all and ceiling: recessed and surface mounted	S	rotating	0	warm dim / natural dimming LED
↑ ce	eiling-mounted and wall-mounted	Œ	illuminate tilted	0	rechargeable battery powered
→   wa	all-mounted	I	color of suspension cable	THEO	fixture with natural vivid LED (upon request)
on	mni-directional light distribution	<b>←····</b>	length of suspension cable	CRI	color rendering index
dir	irect light distribution	$\Box$	reflector degree selection	(K)	color temperature
dir	irect/indirect light distribution	s s	super spot	( <u>A</u>	lumen (luminous flux)
ind	direct light distribution	*	lens	<b>₹</b>	efficacy (lumens per watt)
as	symmetric light distribution	8	lens pack	UGR	Unified Glare Rating (UGR) range from 5-40
au	ura light distribution	0	shine ring	€	marine grade (AISI 316 stainless steel)
<b>₯</b> ro	ound wall or ceiling cut-out	$\odot$	integrated shine ring with diffuser	3	walk on
√ sq	quare wall or ceiling cut-out		free individual colors 01-29	<b>②</b>	drive on
ද්දී th	ne supplied jig specifies the cutout dimensions	C	individual colors: 00 (free of charge), 01-25 (extra charge)	DSC	Dark Sky Compliance
<b>d</b> ⊷ mi	ninimum distance (meters) lamp - object	<b>♦</b>	luminaire part to be colored (F1)	Ġ	Americans with Disabilities Act (less than 4" off the wall located between 27"-84" from floor)
<u></u> re	ecessed depth	lack	luminaire part to be colored (F2)		lamp protected against explosion
<b>‡</b> ce	eiling thickness in mm	•	luminaire part to be colored (F3)		blown glass using traditional methods by master glass blower
1 ce	eiling thickness selection		luminaire part to be colored (F4)		acoustic material
st (st	immable DP (phase), DV (0-10V), DD (dali), DS tep-dim)	•	luminaire part to be colored (F5)		protection class I, protection insulation
ind co	icluded or excluded LED driver/transformer/ ontrol gear	•	color of 3-circuit adaptor		protection class II, protection insulation
රි se	eparately switchable	$\odot$	indirect diffuser		ETL Certified to UL and CSA Standards
•் $y$ se	ensor	0	direct diffuser	շ <b>(</b> Մ) տ	UL Certified to UL and CSA Standards
[ re	emote control	0	ball-proof (upon request)	<b>(B)</b>	CSA Certified to UL and CSA Standards
<b>J</b> av	vailable upon request	0	accessory	$(\mathbf{Z})$	Certified for North American Standards

## **IP RATING**

IP20	protected against ingress of solid bodies greater than 12.5mm (finger)
IP33	protected against ingress of solid bodies greater than 2.5mm protected against sprays of water up to 60 degrees from the vertical (rain)
IP40	protected against ingress of solid bodies greater than 1mm (wire) no protection against the ingress of moisture
IP43	protected against ingress of solid bodies greater than 1mm (wire) protected against sprays of water up to 60 degrees from the vertical (rain)
IP44	protected against ingress of solid bodies greater than 1mm (wire) protected against water splashed from all directions
IP54	protected against limited ingress of dust (wet rooms/covered outdoor areas) protected against water splashed from all directions
IP65	protected against ingress of dust protected against jets of water
IP66	protected against ingress of dust protected against powerful jets of water or heavy seas
IP67	protected against ingress of dust protected against immersion of water between 15cm - 1m for 30 minutes
IP68	protected against ingress of dust protected against immersion of water under pressure for long periods

## **IK RATING**

above the surface)

IK02	above the surface)
ІКОЗ	protected against 0.35 joules impact (equivalent to 0.25kg mass dropped from 140mm above the surface)
IK04	protected against 0.5 joules impact (equivalent to 0.25kg mass dropped from 200mm above the surface) $$
IK05	protected against 0.7 joules impact (equivalent to 0.25kg mass dropped from 280mm above the surface)
1K06	protected against 1 joules impact (equivalent to 0.25kg mass dropped from 400mm above the surface)
IK07	protected against 2 joules impact (equivalent to 0.5kg mass dropped from 400mm above the surface) $$
IK08	protected against 5 joules impact (equivalent to 1.7kg mass dropped from 300mm above the surface)
IK09	protected against 10 joules impact (equivalent to 5.0kg mass dropped from 200mm above the surface)

protected against 20 joules impact (equivalent to 5.0kg mass dropped from 400mm above the surface)

protected against 0.14 joules impact (equivalent to 0.25kg mass dropped from 56mm

protected against 0.2 joules impact (equivalent to 0.25kg mass dropped from 80mm